Automate the transfer of tablets and capsules and minimize all risks of damage to the tablets

piFLOW®t







YOUR CHALLENGE

To automatically transfer tablets, capsules and other fragile products without damage. To increase the productivity in your plant through automation and have a good return on investment.

OUR SOLUTION

piFLOW[®]t will together with piGENTLE[™] automatically convey tablets or capsules without breaking or chipping thanks to a controlled low and constant speed, guided entry and the elimination of all sharp edges. Those are the keys to our success, ensuring that tablets are handled with great care in our conveyor. Return on investment will be affected positively both thanks to the automation of a normally manual process and also through a decreased amount of waste due to chipped products.

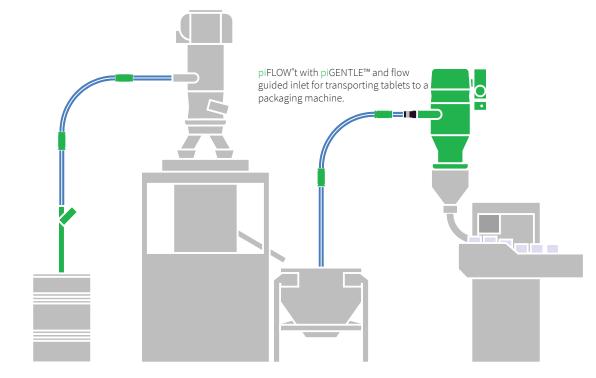
Technical Data

Description	Value				
Feed pressure range	0.2-0.6 MPa				
Air consumption range	6–28 NI/s				
Vacuum range	0–75 -kPa				
Noise	69–77 dBA				
Material	ASTM 316L				
Temperature range	0-60 °C				
Weight	up to 50 kg				
Filter area	up to 0.25 m ²				
Batch volume	10 L				
Min. part size	0.5–5 μm				

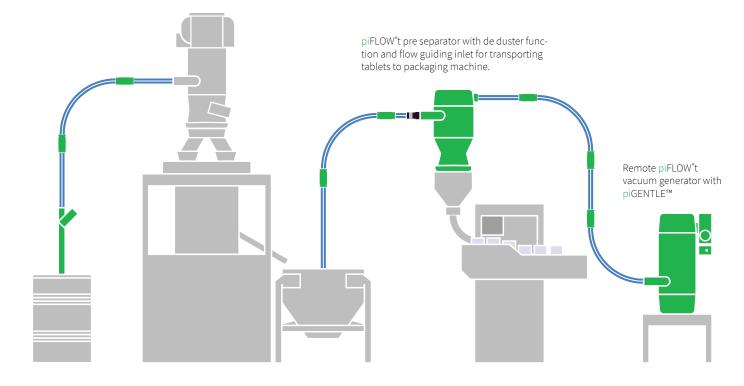
Process

Eliminating the use of inadequate standard equipment and alternative, often back-breaking, manual procedures, piFLOW^{*}t will safely transfer tablets between the various processing units, such as coating drums or blister packaging lines, avoiding all risks of damage to the tablets.

An example of an application with ${\rm piFLOW}^{\circ}t$



An example of an application with a piFLOW[®]t pre separator



Safe entry into the conveyor

A guiding flap valve is used to facilitate a tangential entry into the inlet module. This will enable a smooth transition between the conveyor and pipeline.



piGENTLE™

At the core of piFLOW[®]t is the proprietary piGENTLE[™], a patented technology that maintains a gentle tablet flow by regulating the feed pressure of the vacuum pump, ensuring that tablets, capsules or other fragile products are handled as delicately as possible.

piGENTLE[™] regulates the feed pressure of the pump by sensing the vacuum level in the system. As it has a low start pressure, it will enable tablets to be picked up at a low speed. When the tablets fill up the pipe line the vacuum level increases and consequently the feed pressure is increased. The feed pressure is regulated between 2 and 6 bar.



Benefits

piFLOW[®]t is optimized for conveying tablets. Apart from a gentle conveying of tablets, the piFLOW[®]t has a number of other advantages for your benefit:

- Energy efficiency: Thanks to the COAX[®] cartridges that use compressed air to create vacuum. A vacuum system based on COAX[®] technology can provide you with three times more vacuum flow than conventional systems, while reducing energy consumption. With the addition of piGENTLE[™] your energy consumption can further be reduced due to the automatically regulated compressed air in the feed.
- Flexibility: piFLOW[®]t is configurable, you can build the exact conveyor to your need and over time change just the part that needs changing, such as adding extra volume when the capacity need has increased.
- Productivity: The limited number of modular components and the fast and toolless assembly/disassembly makes the Piab vacuum conveyors easy to maintain and clean so you can keep the changeover time as low as possible and increase the productivity.
- Small footprint: piFLOW^{*}t is a very small conveyor constructed to be very compact. As the small conveyor can normally be fitted on top of the equipment that is being fed and a flexible house can be routed to the feeding point, you have an automated conveying solution even with limited floor space and building height.
- Improved working environment and no cross contamination: As the Piab vacuum conveying principle is based on contained conveying under negative pressure, you will have a solution that minimizes the cross contamination risk and contributes to dust free conveying and a better working environment.
- Market leading warranty: Thanks to the high quality and reliability of Piab vacuum conveyors, piFLOW^{*}t comes with a market leading 5 year product warranty.

piFLOW[°]t – Dimensioning guideline

To calculate the capacity of the conveyor consult the table below. The table presents values with a Ø9mm round uncoated tablet for reference.

Conveyor model piFLOW [°] t	Millions of tablets conveyed per hour				
	5m*	10m*			
T.P2G.XX	1–1.5	0.8-1.8			
T.P4G.XX	2-3	1.5–2.3			

* Conveying distance.

Accessories

Filter

Filter type	Material	Grade of filtration	Applications	Quality standards
Pleated Rod Filter	Polyethylene eated Rod Filter		Products including fine dust/fines. For example tablets, vitamins, candy, chewing gum and nuts	ATEX (only the black filter), FDA
Textile Filter bags	Polyester	5µm	Granules, objects, parts. For example tablets, capsules, vitamins, candy, chewing gum and nuts.	ATEX, FDA, Food quality

Control units

Piab control units are fully pneumatic operated with an extremely reliable function. The full pneumatic design also removes any source of ignition from the system and at the same time simplifies the validation process.



Control unit CU

Control unit CU is integrated in a stainless steel box for hygienic requirements. The unit is designed to control all functions of the conveyor with simple installation and settings of the timers. The CU is compliant with ATEX.



Control unit PPT

Control unit PPT is designed to control the basic functions of the conveyor. The unit can be ordered with or without manual start/stop. The PPT is compliant with ATEX.



The Valve unit VU-EP

The Valve unit VU-EP is designed to convert an electrical signal to a pneumatic signal, when there is a need to control the conveyor with a PLC or similar electrical control systems. The unit is prepared for connection to Piab conveyors main functions and is therefore easy to install.

Feed point

The surrounding air is the carrier of the product and should be added at the feed point. Is the product to be conveyed directly from a container? Is it to be picked up from up high or down low? Piab offers many different options from Feed nozzles and Feed adapters to Feed stations.







Feed station

Feed pipes

To manually feed the conveyor direct from bags, barrels, buckets, etc. The air flow intake into the nozzle can be adjusted to optimize the transport of the product into the conveying line.

Feed adapters

The feed adapters are suitable for Piab feed station, customized hoppers, big bag unloaders or silos. The feed adapters can adjust the carrying air to optimize the transport of the product into the conveying line. The feed station should be placed under a big bag or for dumping small bags. It has fluidization as an option for sticky, bridging, non-free flowing products to make the transport problem-free.

piFLOW®t

Integrate 60 years of global vacuum experience into your solution

With more than 60 years of experience we are the leader within vacuum technology – that is our core business. We have built up a global expertise in vacuum conveying that you now can easily access.

We have integrated our products in various industries e.g. Consumer and food, Pharmaceutical and Chemical. Now we are opening up the possibility for you to integrate the vacuum conveyor as a part of your solution. This gives you the possibility to focus your resources on your core business.


With our world-wide sales offices, we will be your local conveying expert for you to grow your business.

Short delivery time

Our vacuum conveyors are all designed through a modular program based on standard components. This gives you the possibility to convey a wide range of different customer products, still with a limited number of standard modules. Hence you can depend on the piFLOW^{*} being available with a short delivery time, avoiding costly stock.

Instant access to all documentation

To simplify the process we give you access to our unique web interface where you are able to configure your product and download relevant documentations e.g. CAD files, datasheets, manuals etc. This gives you the benefit of being in control of your projects in an easy way.



Warranty

Piab offers a warranty to distributors, integrators and users of Piab products worldwide as per the following definitions:

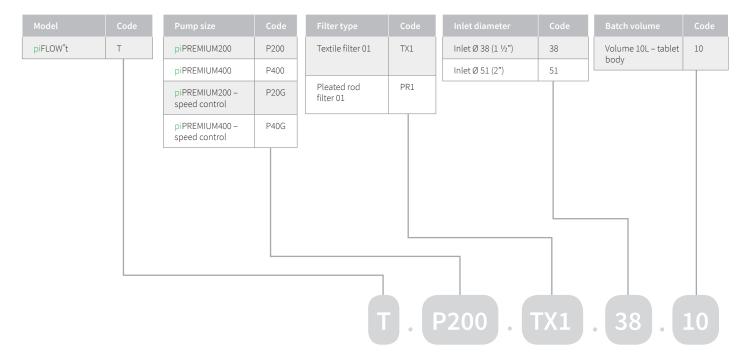
- A five-year warranty is valid for complete vacuum conveyors excluding electro mechanical pumps and controls.
- A five-year warranty is valid for vacuum pumps excluding electro mechanical pumps, accessories and controls.
- A two-year warranty is valid for electro mechanical pumps.
- A one-year warranty is valid for other products.

General warranty principals:

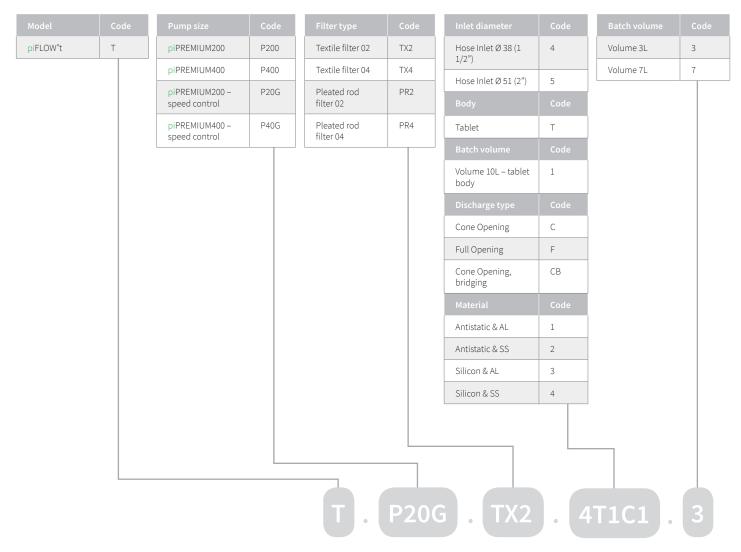
- Piab guarantees against defects in the manufacture and materials by normal use in a proper environment, when following the instructions for care, maintenance and control described in the appropriate Piab manual.
- Piab replaces or repairs, free of charge, faulty products provided that these are returned to Piab and found to be covered by the warranty.
- It is at Piab's discretion whether a faulty product should be sent back to Piab for replacement or if the repair shall be made locally at Piab's expense.
- This warranty does not include wear parts such as filter elements, sealings, hoses, pipe fittings, pipe bends, pinch valves (in-line with conveyed material), reducers, etc
- This warranty does not include subsequent damages caused by defective products.

piFLOW[®]t – Conveyor Customer Code

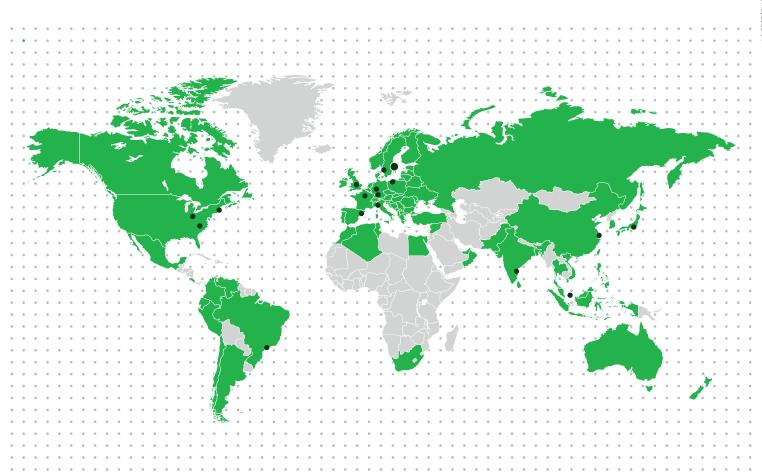
piFLOW[®]t – Stand alone



piFLOW[®]t – Pre separator with remote vacuum generator



Control PPT/RS RS Antistatic & AL AAL uil Opening F Control CU-1A 1A Control CU-1B 1B Control CU-2A 2A Control CU-2B 2B No control 0 Manual FE 1 Manual FE	Discharge type	Code	Control	Code	Material	Code	Special Techni-	Code	Language	Cod
MICOPening nridging F Control CU-14 1A Antistatic & SS ASS ATEX EX Sone Opening, nridging CB Control CU-18 1B Antistatic & SS ASS 10000 Q Q Manual B2 10000 Q Manual CS 10000 ATEX QZ Q Manual CS 10000 ATEX QZ Q Manual CS 10000 ATEX QZ QZ Q Manual CS 10000 ATEX QZ QZ Q Manual CS 10000 ATEX QZ QZ <td></td> <td></td> <td></td> <td></td> <td></td> <td></td> <td></td> <td></td> <td></td> <td>SE</td>										SE
Control CU-18 18 Silicon & A.I. QAL 2.2 2 1 Manual DE 1 io discharge 0 Control CU-2A 2A Silicon & S.S QSS ATEX + 2.2 EV2 EV2 Manual DE Manual DE Manual CS Manual							ATEX	EX		GB
Dirkeling Control CU-2A 2A Silicon & SS QSD Manual T							2.2	2		DE
io discharge 0 Control CU-28 2B Control UU EP-1 EP No control 0 No special 0 Manual ES 1 Manual M 1 Manual N	bridging	СВ					IQ/OQ	Q		IT
Control VU EP-1 EP No control 0 Q/QQ + ATEX QEX Q/QQ + 2.2 Q2 No special 0 Manual IS Manual IS Manual IC 1 Manual IP 1 Control COLIA 1A Control CU-1A 1A </td <td>No discharge</td> <td>0</td> <td></td> <td></td> <td></td> <td>233</td> <td>ATEX + 2.2</td> <td>EX2</td> <td></td> <td></td>	No discharge	0				233	ATEX + 2.2	EX2		
No control 0 No control 0 No control 0 ArEx Q2X No special 0 Manual US 1 Manual NU 1 Manual RU 1 Manual RU 1 Manual NO 1 M							IQ/OQ + ATEX	QEX		ES
Discharge type Code Control VPT/RS RS Control CU-JA JA Control VPT/RS RS Silcon & AL QAL Silcon & AL QAL Silcon & SS QSS Control UV EP-1 EP No control 0 V O Silcon & SS QSS CilQ/QQ + 22.4 QZE IQ/QQ Q Artistatic & SS ASS Silcon & AL QAL Silcon & SS QSS IQ/QQ + 22.4 QZE IQ/QQ							IQ/OQ + 2.2	Q2		FR
No special 0 No special 0 Manual FI 1 Manual PL 1 Manual PL 1 Manual PL 1 Manual RD 1			NO CONTROL	0				Q2EX		US
Co.rss.ass.o.gs Manual NL							ATEX			DK
Co.RS.ASS.O.GB Manual PL Manual PL Manual PT Manual RO Manual RO Manual RO Manual RO Manual RO Discharge type Code Manual RO Control CU-1A 1A Control CU-1B 1B Control CU-2A 2A Control CU-2B 2B Control CU-2B 2B Control VU EP-1 EP No control 0							No special	0	Manual FI	FI
Concol Cu-2A AA Control CU-2B ZB No special docu- O									Manual NL	NL
C.RS.ASS.O.GB Manual RO Manual RO Manual RO Manual RO Manual RO Discharge type Code Manual RO Manual RU Control Corrol CU-1A 1A Attistatic & AL AAL Full Opening F Control CU-1B 1B Attistatic & SS ASS Control CU-1B 1B Silicon & AL QAL Attistatic & SS QSS Macerial Control VU EP-1 EP No control O Attistatic & QES Attistatic & QES No control 0 O O O O O									Manual PL	PL
Discharge type Code Material Code Material Code Manual RU I Discharge type Code Control Code Antistatic & AL AAL AAL Manual JP Manu									Manual PT	PT
Discharge type Code Material Code Material Code Manual RU I Discharge type Code Control Code Antistatic & AL AAL AAL Manual JP Manu		RS	ASS	0	GB				Manual RO	RO
Discharge type Code Control Code Cone Opening C Full Opening F Control CU-1A 1A Control CU-1B 1B Control CU-2A 2A Control CU-2B 2B Control VU EP-1 EP No control 0									Manual CZ	CZ
Discharge type Code Control Code Material Code Manual JP Cone Opening C Control CU-1A 1A Antistatic & AL AAL Full Opening F Control CU-1A 1A Antistatic & SS ASS Silicon & AL QAL IQ/QQ Q Control CU-2B 2B Silicon & SS QSS Control VU EP-1 EP No control 0									Manual NO	NO
Discharge type Code Material Code Special fectini- cal documents Code Cone Opening F Control CU-1A 1A Antistatic & AL AAL Cone Opening, bridging CB Control CU-1B 1B Silicon & AL QAL Control CU-2A 2A Silicon & SS QSS Control CU-2B 2B Control VU EP-1 EP No control 0									Manual RU	RU
Cone Opening C Control PPT/RS RS Antistatic & AL AAL Full Opening F Control CU-1A 1A Antistatic & SS ASS Silicon & AL QAL IQ/QQ Q Secieving vessel V Control CU-2B 2B Silicon & SS QSS ATEX + 2.2 EX2 No control O IQ/QQ + ATEX QEX IQ/QQ + 2.2 + Q2EX No special docu- 0 No special docu- 0 I	Discharge type	Code	Control	Code	Material	<u>Code</u>	Special Techni-	Code	Manual JP	JP
Full Opening F Cone Opening, bridging CB Control CU-1A 1A Control CU-1B 1B Control CU-2A 2A Control CU-2B 2B Control VU EP-1 EP No control 0										
Conco Control CU-1B 1B bridging Control CU-2A 2A Control CU-2B 2B Control VU EP-1 EP No control 0							ATEX	EX		
bridging Control CU-2A 2A Recieving vessel V Control CU-2B 2B Control VU EP-1 EP No control 0 V Control VU EP-1 0 No control 0 No contr							2.2	2		
Recieving vessel V Control CU-2B 2B Control VU EP-1 EP No control 0 IQ/OQ + ATEX QEX IQ/OQ + 2.2 Q2 IQ/OQ + 2.2 + ATEX Q2EX No special docu- 0	bridging	CB					IQ/OQ	Q	1	
Control VU EP-1 EP No control 0 IQ/OQ + ATEX QEX IQ/OQ + 2.2 Q2 IQ/OQ + 2.2+//ATEX Q2EX No special docu- 0	Recieving vessel	V			Silicon & SS	QSS	ATEX + 2.2	EX2		
No control 0 IQ/OQ + 2.2 Q2 IQ/OQ + 2.2 + ATEX Q2EX No special docu- 0							IQ/OQ + ATEX	QEX	-	
IQ/QQ + 2.2 + ATEX Q2EX No special docu- 0							IQ/OQ + 2.2	Q2		
ATEX 0			No control	0			10/00 + 2.2 +	Q2EX		
								_	-	
increation								0		
V. RS. ASS. 0. GB										



www.piab.com

BRAZIL – Sao Paulo Phone: +55 11 4492 9050 Email: info-brasil@piab.com

CANADA - Hingham MA (US) Phone: +1 781 337 7309 Email: info-usa@piab.com

CHINA – Shanghai Phone: +86 21 5237 6545 Email: info-china@piab.com

FRANCE - Lagny sur Marne Phone: +33 1 6430 8267 Email: info-france@piab.com

GERMANY - Butzbach Phone: +49 6033 7960-0 Email: info-germany@piab.com GERMANY - Schmallenberg Robotic gripping Phone: +49 (0) 29 72/962 17-11 Email: info-germany@piab.com

MEXICO - Hingham MA (US) Phone: +1 781 337 7309 Email: info-mxca@piab.com

INDIA – Chennai Phone: +91 9444 25 36 48 Email: info-india@piab.com

ITALY – Torino Phone: +39 011 226 36 66 Email: info-italy@piab.com

JAPAN – Tokyo Phone: +81 3 6662 8118 Email: info-japan@piab.com POLAND – Gdansk Phone: +48 58 785 08 50 Email: info-poland@piab.com

SPAIN – Barcelona Phone: +34 93 6333876 Email: info-spain@piab.com

SINGAPORE Phone: +65 6455 7006 Email: info-singapore@piab.com

SWEDEN - Stockholm (HQ) Phone: +46 8 630 25 00 Email: info-sweden@piab.com

SWEDEN - Mölndal Ergonomic handling Phone: +46 31 67 01 00 Email: info-sweden@piab.com UNITED KINGDOM – Loughborough Phone: +44 1509 857 010 Email: info-uk@piab.com

USA - Hingham (MA) Phone: +1 781 337 7309 Email: info-usa@piab.com

USA – Xenia (OH) Robotic gripping Phone: +1 888 727 3628 Email: info-usa@piab.com

USA – Charlotte (NC) Ergonomic handling Phone: +1 704 527 5052 Email: info-usa@piab.com

